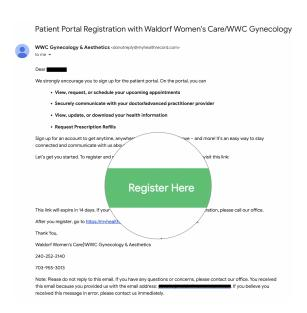


NEW PATIENT - PORTAL REGISTRATION & PAST MEDICAL HISTORY UPDATE

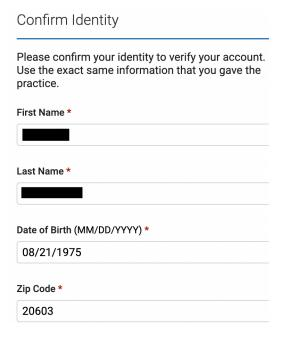
1. After you have been registered, you will receive an email from **WWC Gynecology & Aesthetics** to register for the patient portal.



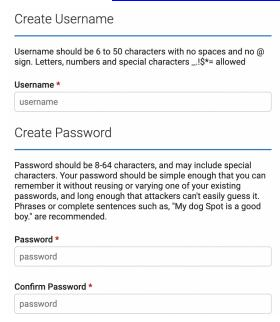
2. Open the email and click **REGISTER**



3. Confirm your identity with the Name, DOB and Zip you provided our medical receptionist.



4. Create a **Username and Password** for your portal account.



5. After accept the disclaimer and login, select **Health History Forms** to complete your past medical history



6. Complete and submit your past medical history.

